
# **CLT** system solutions





# **Project Engineering**

Kallesoe is a full service, engineering and manufacturing company specializing in the wood industry. We have over 50 years of experience in machine production and customized solutions for our customers all around the world.

We are experts in producing complete lines for CLT-production.

Whether your project involves establishing a new production line, upgrading an existing process, or upscaling your current plant, Kallesoe Machinery has the expertise to produce solutions that are exactly right for the job.

### **Tailored solutions**

We focus on your individual production requirements, and we will make sure that they match your investment and capacity levels.

With the press as the center of the entire solution, Kallesoe plans and composes the production line that is optimum for you.

The solutions will more than meet your requirements for capacity and durability and thanks to the latest advances in technology, your final products will be of the highest quality.

## The advantages of a Kallesoe solution

All of our solutions are either completely customized or adapted according to our customers wishes and requirements. The presses utilize our unique radio frequency curing systems, which enables the highest possible level of productivity and flexibility. Various processing machines allow for different finishing procedures after pressing.

The CLT press line solution gives you the optimal output and utilization of the key machines and of the staff operating the line.


To optimize the production, Kallesoe Machinery offers the software solution KMS Track&View that manages and monitors the production process while giving you a visualization of the entire solution. The software updates automatically, so you will always have the latest version.

[7,5 hours] 60 - 80 m<sup>3</sup>

[7,5 hours] 2.100 – 2.800 ft<sup>3</sup>

A solution from Kallesoe will always ensure you:

High capacity High flexibility High quality



## **Solution 2**

Joined CLT and glulam production lines

With finger jointing serving both lines, you can produce both CLT and Glulam on this solution.

The CLT system can edge glue panels on both longitudinal and transverse layers. This offers a 100% edge and face glued CLT panel.

#### **Product Specifications**

Length: 6.000 – 18.000 mm (20 - 60 ft) Width:  $2.500 - 3.500 \text{ mm} (8.2 - 11\frac{1}{2} \text{ ft})$ Thickness: 60 - 400 mm (2,4 - 16 in)

Glulam

Length: 6.000 - 18.000 mm (20 - 60 ft) Height: Max. 1.280 mm (4 ft) Width: 60 - 290 mm (2,4 - 11,5 in)


#### Capacity

CLT

[7,5 hours] 60 - 80 m<sup>3</sup> [7,5 hours] 2.100 - 2.800 ft<sup>3</sup>

Glulam

[7,5 hours] 60 – 180 m<sup>3</sup> [7,5 hours] 2.100 – 6.300 ft<sup>3</sup>



# **Solution 3**



The line consists of a grading and finger jointing system and high storage curing decks, followed by a lay-up system for transverse and longitudinal lamellas. Before entering the radio frequency CLT press, glue is applied between the layers.



Width: 2.200 - 3.200 mm (7,2 - 10½ ft) Thickness: 60 - 400 mm (2,4 - 16 in)

[7,5 hours] 2.100 - 2.800 ft<sup>3</sup>



This solution with a dual-function lay-up system has the option to manufacture two different kinds of products in the same system;

Glulam and CLT panels. CLT panels have a width of up to 1.2 m (4 ft)

You get increased capacity and flexibility without

the need for extra space.



Length: 6.000 - 18.000 mm (20 - 60 ft) Width: 1.150 - 1.250 mm (3,8 - 4 ft) Thickness: 60 - 290 mm (2,4 - 11½ in)

Glulam

Length: 6.000 - 18.000 mm (20 - 60 ft) Height: Max. 1.250 mm (4 ft) Width: 60 - 290 mm (2,4 - 11½ in)

#### Capacity

CLT [7,5 hours] 30 - 50 m³ [7,5 hours] 1.000 – 1.800 ft³

Glulam [7,5 hours] 60 – 180 m<sup>3</sup> [7,5 hours] 2.100 – 6.300 ft<sup>3</sup>

## **Solution 5**

System with separate pressing lines for Glulam and CLT

This solution offers large size CLT and Glulam with the same infeed system to both lines.

The solution is distinguished by its extended finishing areas with sander, CLT turning device and CNC machines.

#### **Product Specifications**

CI

Length: 4.000 - 18.000 mm (13 - 60 ft) Width: 2.500 - 3.500 mm (8,2 - 11,5 ft) Thickness: 60 - 400 mm (2,4 - 16 in)

Glulam

Length: 6.000 - 18.000 mm (20 - 60 ft) Height: Max. 1.280 mm (4 ft) Width: 60 - 290 mm (2,4 - 11,5 in)

#### Capacity

CLT

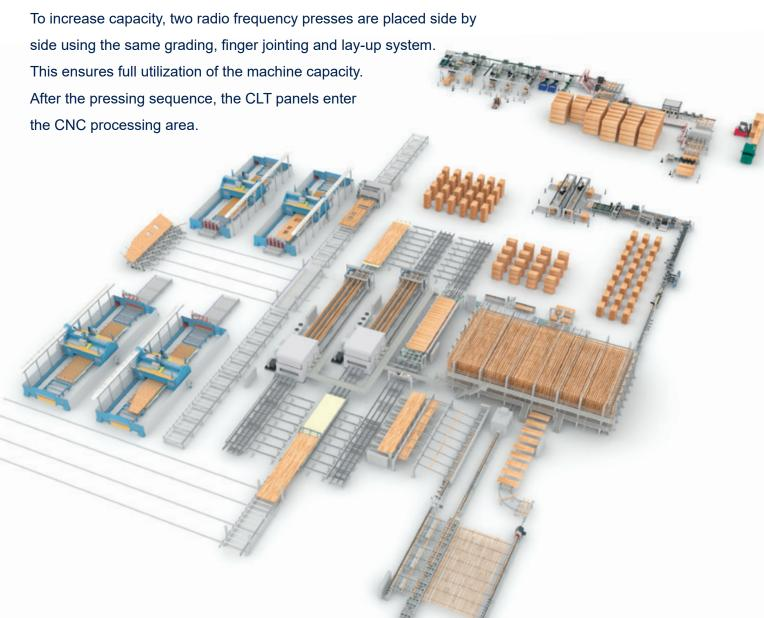
[7,5 hours] 60 - 80 m<sup>3</sup> [7,5 hours] 2.100 - 2.800 ft<sup>3</sup>

Glulam

[7,5 hours] 60 – 180 m<sup>3</sup> [7,5 hours] 2.100 – 6.300 ft<sup>3</sup>

## **SOLUTION 6**

#### High capacity CLT production solution with two parallel presses



#### **Product Specifications**

Length: 4.000 - 16.000 mm (13 - 53 ft) Width: 2.500 - 3.500 mm (8,2 - 11½ ft) Thickness: 60 - 400 mm (2,4 - 16 in)

#### Capacity

[7,5 hours] 120 - 160 m<sup>3</sup> [7,5 hours] 4.200 - 5.600 ft<sup>3</sup>

