CENTATEQ T-300

Compact. Versatile. Flexible.

CNC processing center with tandem table







CENTATEQ T-300

When you decide on a HOMAG machine, you receive a powerful processing center for a wide range of tasks. This makes the processing center is a complete system that guarantees maximum performance and efficiency in individual production tasks at all times.

YOUR SOLUTION

MEHR AUF HOMAG.COM



CENTATEQ T-300

CONTENT

- 04 Basic principle
- **08** Operating modes
- 09 Table guide
- 10 Safety concept
- 11 Comfort operation
- 12 Standard features
- 13 Drilling gear
- 14 Trimming spindles
- 16 Aggregates
- 18 Grid table
- 20 Overview of options
- 22 powerTouch2
- 24 Software
- 25 Technical data
- 26 Life Cycle Services

The highlights at a glance

CENTATEQ T-300

WITH A VECTOR SPEED OF 141 M/MIN: THE FASTEST IN ITS CLASS



1 COMPACT

Designed to maximize the processing area with minimum space requirements:

- Working area: 6,400 x 1,550 mm, per table: 3,150 x 1,550 mm
- Surface area: 64 m²

2 VERSATILE


Complete processing of workpieces over the entire working area:

- Premium-quality HOMAG 3-, 4-, or 5-axis technology
- Fully equipped drilling gear with patented quick-change system

3 FLEXIBLE

The right operating mode for every job:

- Synchronous: high output with identical workpieces
- Independent: customized production and diversity
- Combined: for particularly long raw materials



4 SPACE TO WORK

The main elements are integrated in the machine — this not only increases efficiency but also provides more space to work

- No disruptive elements in the area
- Barrier-free access to the 28 tool change slots

5 COMFORTABLE

Literally machine-oriented handling

- Program start and stop function integrated on the machine frame
- Stops and vacuum controlled via a foot switch on the machine
- Tool is changed directly on the changer

6 MODERN

The latest safety technology and user interface are used.

- safeScan safety technology
- powerTouch2 user interface

Basic principle

Nesting

In one work step on a CNC processing center, workpieces are cut out of unprocessed panels and all the required vertical bore holes and grooves are made. To ensure that the raw material is cut so as to minimize wastage, the

programmed workpieces are nested automatically using optimization software. The CENTATEQ T-300 consists of two processing tables designed for nesting processing and other tasks.









The CENTATEQ T-300 processing center is particularly suitable for dividing panels by using the Nesting method and the complex processing of panel-shaped materials.

Operating modes |

The right solution for your requirements

To enable versatile and efficient processing, the machine operator can choose from three operating modes: synchronous, independent, and combined.



OPERATING MODE: SYNCHRONOUS

Two identical processing programs are processed synchronously on one table with two processing units.



Your solution for high quantities with an identical parts range.



OPERATING MODE: COMBINED

One processing program is processed on both tables together.



Your solution for particularly long raw materials of up to 6,400 mm.



OPERATING MODE: INDEPENDENT

Two different processing programs are processed, one on each table respectively.



Your solution for a versatile product range with high performance requirements.

Table execution | In this series too, HOMAG focuses on quality and precision


Three guide rails for each table guarantee precise processing within the tolerance range.




Table design both in aluminum and HPL (High Pressure Laminate).



Three guide rails for each table guarantee precise processing within the tolerance range






A total of eight vacuum zones and four processing fields

Safety concept |


The right solution for everyone

The safety concept can be selected based on your individual requirement and budget.



safeScan:

Scans the area around the movable table. If there is anyone in this zone, the speed is adjusted.



Safety mat:

If there is anyone on the safety mat, the speed of the movable table is adjusted.

Comfort operation |

Literally machine-oriented handling




Program start on the machine

• 2 Start buttons on the left and right



Foot switching strip

- Raise and lower stops
- Activate and deactivate the vacuum



Tool change directly on the machine

Standard features |

Standards



Tool change system

Everything is in good hands and quick to access. Tool changers are the basis for flexible utilization of tools and units, and also for large saw blades or heavy units. You receive up to 28 (2*14) tool change slots.



Alignment system with stop pins

16 Stop pins enable workpieces to be positioned optimally.





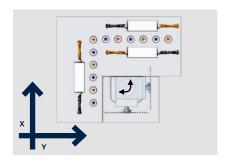
Closed energy chains

in the Y and Z direction to protect cables and hoses.



Operator terminal

- 1 movable operator terminal as standard
- 2. Optional operator terminal

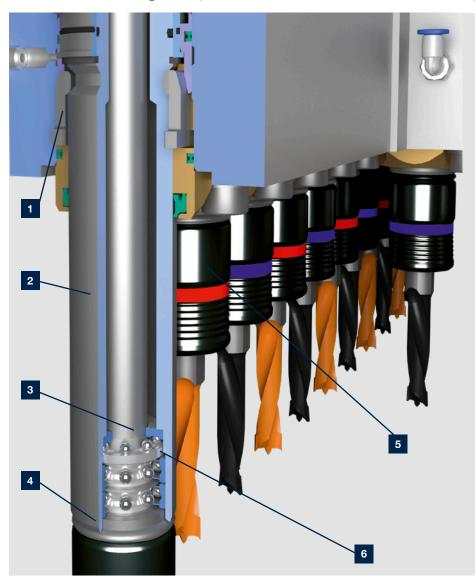


Drilling gear V12/H2X4Y

- 18 drilling spindles [High-Speed 7500]
- 12 vertical drilling spindles
- 4 horizontal drilling spindles in Y
- 2 horizontal drilling spindles in X
- Groove saw Ø 125 mm (0°/90°)

Drilling gear


Exact drilling depth with HOMAG drilling gears



- 1 Spindle lock for accurate drilling depth
- 2 Dual-effect cylinder: pneumatic spindle advance and return stroke
- 3 Large diameter of the sleeve and short and constant distance of the drill bit to the bearing for high lateral stability and high precision
- 4 Vertical sleeve: The vertical drill sleeve is installed, the drilling spindle is housed in the sleeve
- 5 Quick-change system for toolfree drill change
- 6 Separate axial bearing to absorb the direct drilling forces



Patented quick-change system for a drill change without tools to reduce setup times.



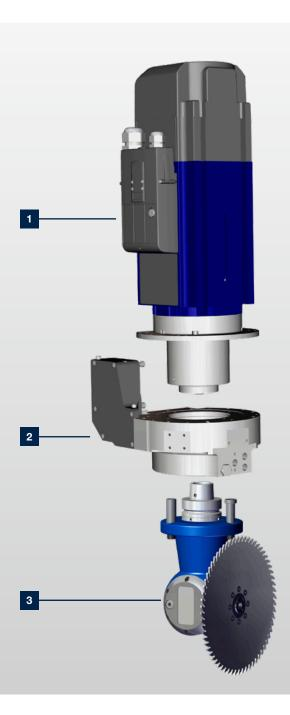
 $\label{eq:automatic spindle lock} \textbf{--} patented system for a drilling depth that is always accurate for numerous different materials. With speeds from 1,500–7,500 rpm for high feed speeds or short drill cycles.$

Spindle technology |

Something for everyone

Connections to the future — our interfaces contain patented technologies that expand the range of tasks your system can perform. This opens up unlimited production possibilities to

you. Sawing, drilling, routing, or trimming with spindles — the choice is yours.



- Air-cooled spindle:
 High-performance, robust,
 and proven trimming spindles
 with an air cooling with 10 kW
 (13.2 optional) trimming power
- 2 C axis:
 Interpolating C axis with threepoint pneumatic interface for
 units
- 3 FLEX5 unit



Individual options

Aggregates

AGGREGATES FOR FLEXIBLE PROCESSING

The aggregate required for the respective processing step are inserted into the main spindle of the machines fully automatically from the tool change systems. They can be swiveled from 0° to 360° via the C axis, for example. You get considerable flexibility and consequently a great deal of freedom to implement your ideas. Always the optimum solution for your specific tasks.



Vertically traced trimming unit



High-performance planing*



High-performance sawing*







Eccentric sanding unit



FLEX5 drilling/sawing/trimming*



Drilling/trimming/sawing*, 2 spindles



Drilling/trimming*, 4 spindles



Lock casing*, 2 spindles



Drilling/sawing, swiveling*, (0°-90°)



Drilling/trimming, swiveling crowned*, (0°-90°)



Cutting unit*


^{*} please see the respective technical data sheets for maximum tool lengths and diameters


The grid table |

For nesting and more




Vacuum clamp Vacuum clamping elements for insertion in the grooves of the grid table









Maxi-Flex system System base plate for vacuum clamp that can be equipped as required



Multi-clamp Vacuum-actuated clamping elements for clamping strips and scantlings



The wide range of vacuum suction units with different installation heights means that horizontal processing (e.g. for doors) can be carried out quickly and easily. It also means that, in some cases, clamping templates are not needed to process technical components and shaped parts.





Nesting processing of panel materials: waste-optimized division and processing in the surface

Overview of options |

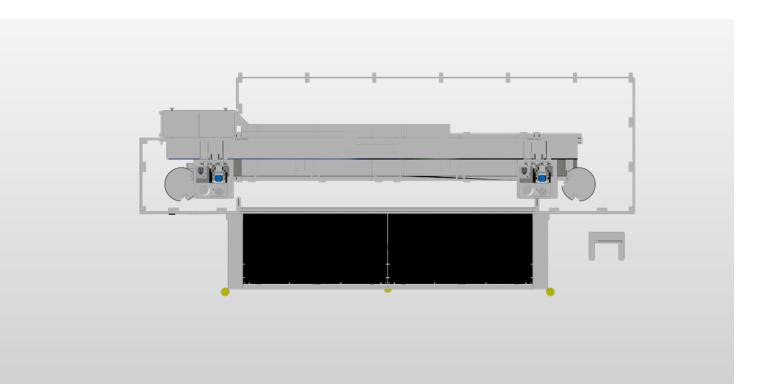
CENTATEQ T-300

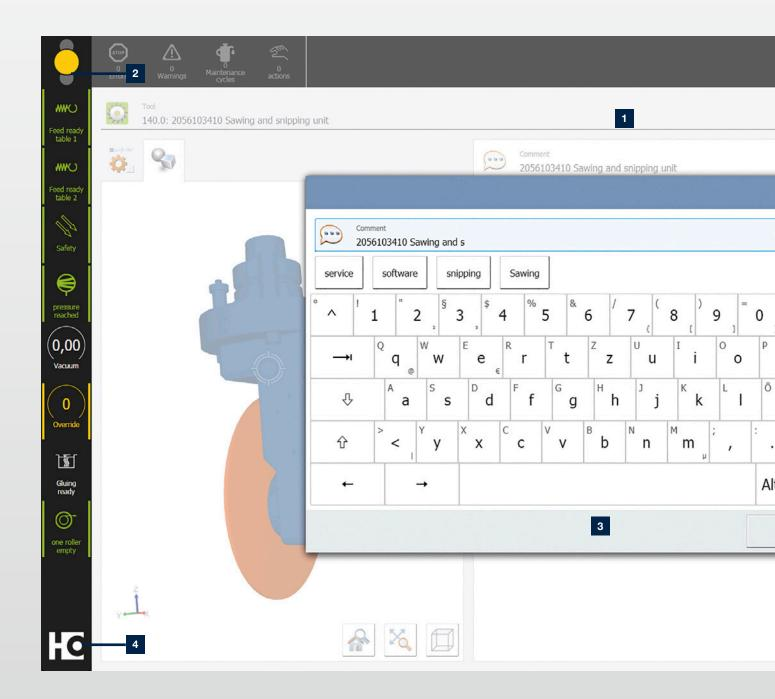
CENTATEQ T-300 OPTIONS MATRIX												
	ROUTING				DRILLING GEAR		TOOL CHANGER	TABLE DESIGN				
	10kW	13,2kW	C-axis	Flex5 interface	Vibration sensor	Unit interface	V12	V12H6N	Number of slots	ALU	НР.	Number of stop pins
	-	-	0	ш	>		>	>	Z	⋖		Z
3-axis		0			0							
4-axis		0	0	0	0	0	0	0	28 (2*14)	0	0	16
5-axis	0	0			0	0						

Default:	✓ Option: ○
*	Max. trimming dimension, trimmer diameter 25 mm
**	With right-hand processing slots
***	From table

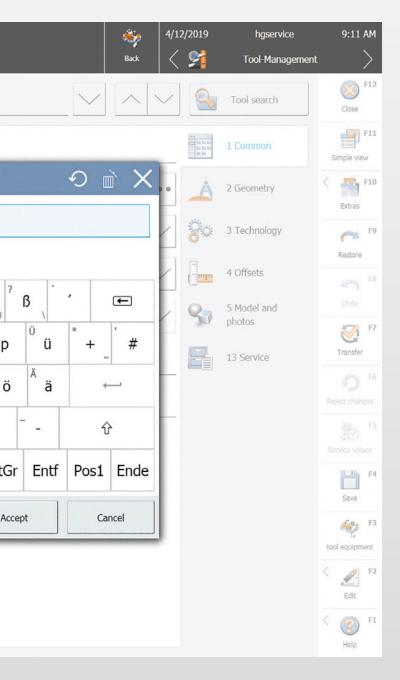


MAX. PROCESSING OPERATING MODES DIMENSIONS IN MM*)**)		CONVENIENT OPERATION	SAFI	SAFETY CONCEPT		SOFTWARE		AXES				
X direction	Y direction	Z direction***	Combined	Independent	Synchronous		safeScan	Safety mat	tapio	CutRite	intelliDivide	
6,400	1,550	160	✓	✓	~	✓	0	0	~	0	0	
												DRIVE 5CS





- The powerTouch2 screen is clearly laid out and logically structured. You can see all the main information at a glance, but you still have all the details.
- Functional pop-up keyboard that can be kept open, including auto-complete for faster input (when you enter the first few letters, frequently used applications are suggested and you can select them directly).
- We have also improved the traffic light dialog again. You can now directly influence the machine's production readiness by selecting actions via the traffic light icon.
- 4 Enhanced "Start" menu that displays additional information (e.g. indicates how many messages there are, or has status bars that show how far the application has progressed) and allows actions to be called up directly (e.g. confirm actions without having to go to the application).



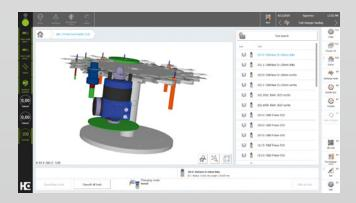


Next generation of powerTouch: powerTouch2

Faster, clearer, easier to use: reap the benefits of our powerTouch touch user interface, which has been developed further. We have optimized our standardized operating concept further and adapted it to the needs of our customers. You can now control your HOMAG machines more quickly and more intuitively. The new and contemporary design is clearly structured. The innovative touch operation is designed to enable you to get the desired result easily and comfortably.

With the new powerTouch generation, you can enter values on the machine more quickly. This saves you up to 30% of time compared to the previous version. This is all possible thanks to new features, such as automatic word completion, a pop-up keyboard that can be kept open, and Windows-like functions such as the ability to select frequently used actions directly via the start button.

Our successful powerTouch philosophy — simple, standardized, ergonomic, evolutionary – consistently advanced



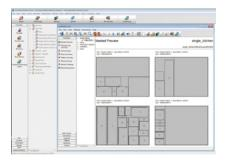
OVERVIEW OF THE HIGHLIGHTS:

- Direct and efficient operation, up to 30% faster
- More informative and more transparent thanks to additional information and live preview images instead of program icons
- New applications for operating and controlling machines and plants (e.g. NCCenter in a PC87 control system for CNC machines, or woodCommander 4 for throughfeed machines).
- Fresh, attractive design based on the new HOMAG machine design

Software |

CENTATEQ T-300

HOMAG software and control modules ensure maximum flexibility and operational safety. A matter of course with HOMAG: Interfaces to external programming and design systems, auxiliary programs for nesting, and modules for machine monitoring and performance tracking.



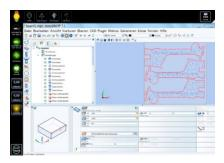
Cut Rite Nesting

- Optimization software: woodNest Basic and Cut Rite Nesting
- Optimization and generation of cutting plans for rectangular and free-formed workpieces (woodNest Basic: manual | Cut Rite Nesting: automatic)
- Cut Rite functions:
 - Import of parts lists, e.g. from Excel, or direct import of woodWOP programs
- Additional milling strategies "bars", "common line" and "stay down"
- Includes material management, parts sorting by material type, and label printing in the office
- Manual editing of cutting plans



powerTouch PC87 with full touch operation

- 3D view of the machine bed, consoles, suction unit and workpiece
- Simple assignment using drag & drop
- Saving and loading of complete assignment situations
- Automatic location-specific suction unit recommendation with selectable suction unit types
- Manual clamping equipment positioning using touch under consideration of all travel areas



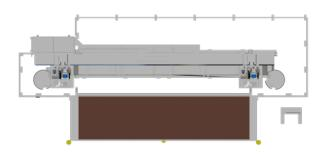
woodWOP - efficient thanks to fast programming

- Fast and intuitive operation thanks to simple, direct navigation
- Select from a choice of variables for flexible variable programming
- Quickly create individual subprograms
- Increased programming security through 3D images of workpieces, processing and clamping equipment.
- Very easy to use through infinitely adjustable windows, multi-screen capability, languageneutral input screens, help images, etc.
- The largest forum on CNC programming on the Internet: forum.homag.com


Technical data |

Installation area and technical data

WORKING DIMENSIONS			
Max. workpiece dimensions	LxWxT	mm	6 400 x 1 550 x 260



INSTALLATION DIMENSIONS			
Assembly dimensions	LxWxH	mm	11 100 x 5 650 x 2 250



TECHNICAL DATA						
Vector speed	m/min	(X-Y) 141 - (Z) 19				
Compressed air	bar	7				
Compressed air connection	Inches	R 3/4				
Suction stubs	mm	2 x 250				
Suction capacity	m3/h	2 x 4 950				
Electrical connection value	kW	46				



LIFE CYCLE SERVICES

Improved performance, more efficient processes, faster help, assurance of availability and smarter working

TEAM & COVERAGE

Largest global service network in the industry with over 1,350 personnel.

INSTALLATION & COMMISSIONING

For a smooth start, we only let proven experts manage your setup.

OPERATION & CONTROL

After teaching your personnel the intuitive control system, our clever apps help to make the operator's life much easier.

MAINTENANCE & SERVICING

To keep things running, we're happy to take a preventative approach. You decide how often and how intensively you want the support to be. As we all know, prevention is better than the cure.

eSHOP & ONLINE ADVANTAGE

A few clicks and it's fixed. Receive exclusive advantages by ordering spare parts online, depending on market availability. shop.homag.com

HOTLINE & READINESS

When there's an emergency, we're here. Direct by phone, digitally via app or video, or with on-site support. We are close to you with over 90 regional service organizations worldwide. With more than 35,000 spare parts immediately available, we can deliver 85% of your orders fast.

TRAINING & EDUCATION

With classroom, live online or eLearning training, we offer flexible options to help you get knowledge. We conduct over 4,000 customer training courses every year, and we even have our own training centers in 19 countries

MODERNIZATION & IMPROVEMENT

Our modernization program is tailored to your machines and processes. We can evaluate your data and situation and advise you on the next step.

ANALYSIS & SUSTAINABILITY

On request, we analyze all your processes with proven tools and procedures (LeanSixSigma). We have a large, certified team of experts for this purpose.

FINANCING & CONSULTING

We offer you tailor-made financing concepts worldwide. With more than 60 years of experience and a close partner network of prominent banks and insurance companies to help us to find the right solution for you, we're always transparent and reliable in processing.



HOMAG Group AG info@homag.com www.homag.com